

# **DAILY SPICES REPORT**

6 Feb 2025

- JEERA
- DHANIYA
- TURMERIC



Kedia Stocks & Commodities Research Pvt. Ltd.





#### **NCDEX Future Market Update**

Commodity	Expiry	Open	High	Low	Close	% Change
TURMERIC	17-Apr-25	13,220.00	13,320.00	13,156.00	13,296.00	0.21
TURMERIC	20-May-25	13,106.00	13,150.00	13,058.00	13,104.00	-0.85
JEERA	20-Mar-25	21,155.00	21,165.00	20,720.00	20,910.00	0.02
JEERA	17-Apr-25	20,300.00	20,470.00	20,225.00	20,405.00	0.12
DHANIYA	17-Apr-25	8,124.00	8,368.00	8,124.00	8,272.00	1.75
DHANIYA	20-May-25	8,206.00	8,376.00	8,202.00	8,334.00	1.86

## **Spot Market Update**

Commodity	Place	Price	% Chg
Jeera	उंझा	21,255.65	-0.41
Jeera	जोधपुर	22,425.00	0
Dhaniya	गोंडल	7,727.70	-0.64
Dhaniya	कोटा	7,939.05	0.79
Turmeric (Unpolished)	निजामाबाद	12,582.95	0.86
Turmeric (Farmer Polished)	निजामाबाद	13,352.80	-0.15

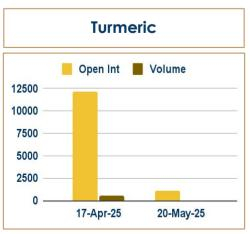
## **Currency Market Update**

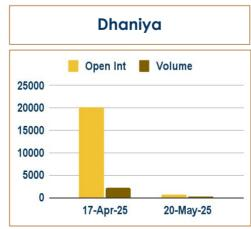
Currency	Country	Rates
USDINR	India	87.46
USDCNY	China	7.28
USDBDT	Bangladesh	121.64
USDHKD	Hongkong	7.79
USDMYR	Malaysia	4.43
USDAED	UAE	3.67
EURUSD	Europe	1.04

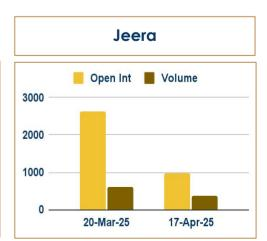
## **Open Interest Snapshot**

Commodity	Expiry	% Change	% Oi Change	Oi Status
TURMERIC	17-Apr-25	0.21	0.12	Fresh Buying
TURMERIC	20-May-25	-0.85	1.45	Fresh Selling
JEERA	20-Mar-25	0.02	1.98	Fresh Buying
JEERA	17-Apr-25	0.12	12.33	Fresh Buying
DHANIYA	17-Apr-25	1.75	-2.62	Short Covering
DHANIYA	20-May-25	1.86	5.41	Fresh Buying

#### OI & Volume Chart







Disclaimer: https://tinyurl.com/KediaDisclaimer

Page No. 2











## **Technical Snapshot**



#### BUY JEERA MAR @ 20800 SL 20500 TGT 21200-21400. NCDEX

Spread JEERA APR-MAR -505.00

#### **Observations**

Jeera trading range for the day is 20490-21370.

Jeera settled flat as demand is low and the current export business is being met from the available stock.

However, only 3-4 lakh bags are expected to be traded by the end of the season, leaving a carry-forward stock of about 16 lakh bags.

The current season is expected to have similar production levels as last year due to better crop conditions and good sowing.

In Unjha, a major spot market, the price ended at 21255.65 Rupees dropped by -0.41 percent.

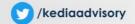
#### **Trading Levels**

Commodity	Expiry	Close	R2	R1	PP	\$1	\$2
JEERA	20-Mar-25	20,910.00	21370.00	21140.00	20930.00	20700.00	20490.00
JEERA	17-Apr-25	20,405.00	20620.00	20520.00	20370.00	20270.00	20120.00

Disclaimer: https://tinyurl.com/KediaDisclaimer









## **Technical Snapshot**



## BUY DHANIYA APR @ 8250 SL 8150 TGT 8350-8450. NCDEX

**Spread** 

DHANIYA MAY-APR

62.00

#### **Observations**

Dhaniya trading range for the day is 8010-8498.

Dhaniya gains on short covering after prices dropped due to heavy arrivals and weak demand.

A large amount of old stock coming into the market as well as preparation for new crop weighed on prices.

Coriander arrivals in Gujarat reached 9,250 bags, much higher than the usual 500-700 bags.

In Gondal, a major spot market, the price ended at 7727.7 Rupees dropped by -0.64 percent.


#### **Trading Levels**

Commodity	Expiry	Close	R2	R1	PP	\$1	<b>S2</b>
DHANIYA	17-Apr-25	8,272.00	8498.00	8384.00	8254.00	8140.00	8010.00
DHANIYA	20-May-25	8,334.00	8478.00	8406.00	8304.00	8232.00	8130.00

Disclaimer: https://tinyurl.com/KediaDisclaimer











## **Technical Snapshot**



## BUY TURMERIC APR @ 13200 SL 12900 TGT 13500-13700. NCDEX

**Spread** 

URMERIC MAY-APR

-192.00

#### **Observations**

Turmeric trading range for the day is 13094-13422.

Turmeric gains as new crop yields are expected to be 10-15% lower this year.

Support also seen amid concerns over slow growth of rhizomes and low yield estimates persist.

With the arrival of new crop likely to increase after Makar Sankranti, supply is expected to increase.

In Nizamabad, a major spot market, the price ended at 13352.8 Rupees dropped by -0.15 percent.


#### **Trading Levels**

Commodity	Expiry	Close	R2	R1	PP	<b>S</b> 1	<b>S2</b>
TURMERIC	17-Apr-25	13,296.00	13422.00	13360.00	13258.00	13196.00	13094.00
TURMERIC	20-May-25	13,104.00	13196.00	13150.00	13104.00	13058.00	13012.00

Disclaimer: https://tinyurl.com/KediaDisclaimer

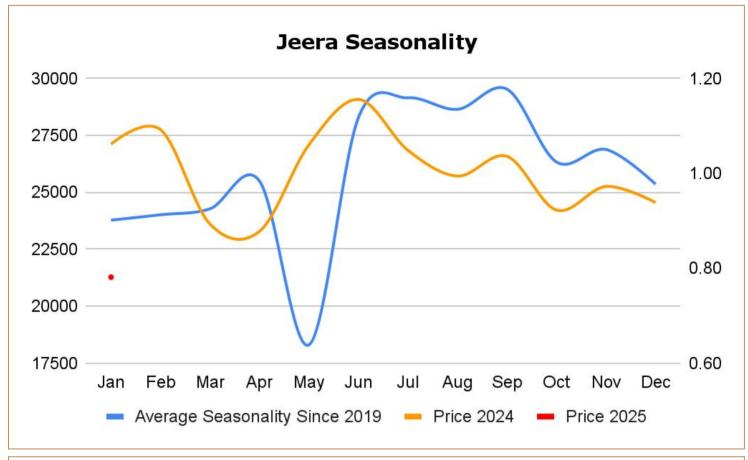


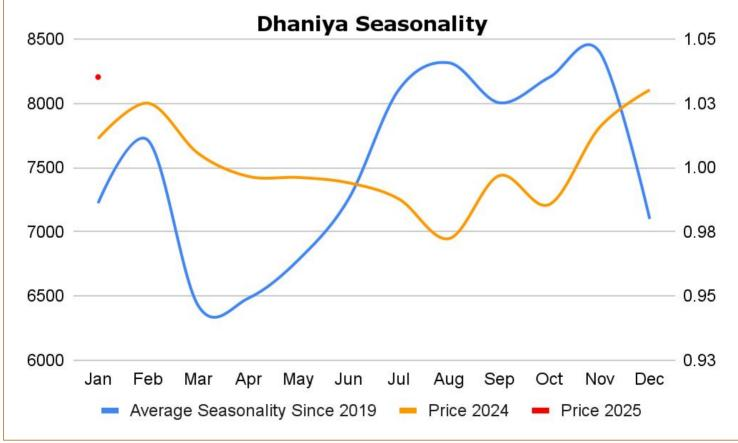












Disclaimer: https://tinyurl.com/KediaDisclaimer

Page No. 6

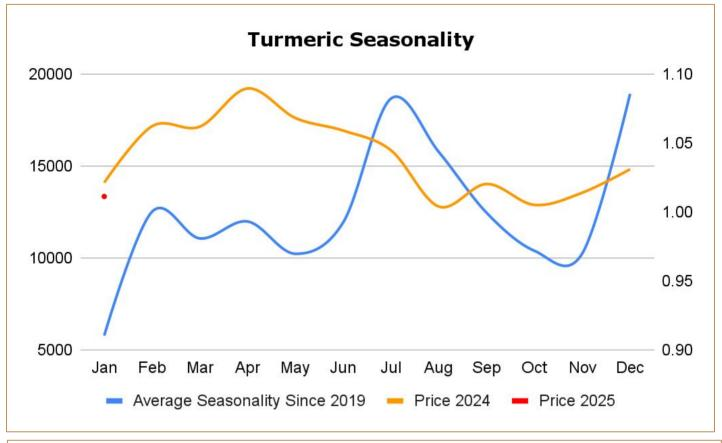


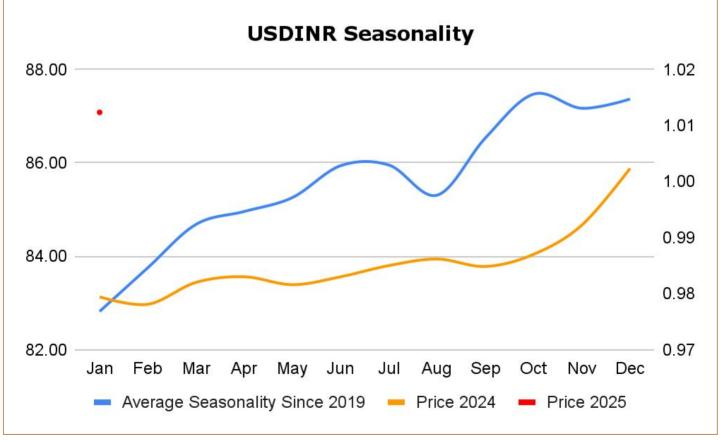












Disclaimer: https://tinyurl.com/KediaDisclaimer













This Report is prepared and distributed by Kedia Stocks & Commodities Research Pvt Ltd. Our SEBI REGISTRATION NUMBER - INH000006156. for information purposes only. The recommendations, if any, made herein are expressions of views and/or opinions and should not be deemed or construed to be neither advice for the purpose of purchase or sale through KSCRPL nor any solicitation or offering of any investment /trading opportunity. These information/opinions/ views are not meant to serve as a professional investment guide for the readers. No action is solicited based upon the information provided herein. Recipients of this Report should rely on information/data arising out of their own investigations. Readers are advised to seek independent professional advice and arrive at an informed trading/investment decision before executing any trades or making any investments. This Report has been prepared on the basis of publicly available information, internally developed data and other sources believed by KSCRPL to be reliable. KSCRPL or its directors, employees, affiliates or representatives do not assume any responsibility for or warrant the accuracy, completeness, adequacy and reliability of such information/opinions/ views. While due care has been taken to ensure that the disclosures and opinions given are fair and reasonable, none of the directors, employees, affiliates or representatives of KSCRPL shall be liable for any direct, indirect, special, incidental, consequential, punitive or exemplary damages, including lost profits arising in any way whatsoever from the information/opinions/views contained in this Report. The possession, circulation and/or distribution of this Report may be restricted or regulated in certain jurisdictions by appropriate laws. No action has been or will be taken by KSCRPL in any jurisdiction (other than India), where any action for such purpose (s) is required. Accordingly, this Report shall not be possessed, circulated and/ or distributed in any such country or jurisdiction unless such action is in compliance with all applicable laws and regulations of such country or jurisdiction. KSCRPL requires such a recipient to inform himself about and to observe any restrictions at his own expense, without any liability to KSCRPL. Any dispute arising out of this Report shall be subject to the exclusive jurisdiction of the Courts in India.



## **KEDIA STOCKS & COMMODITIES RESEARCH PVT LTD**

Mumbai, India

SEBI REGISTRATION NUMBER - INHO00006156

For more details, please contact: +91 93234 06035 / 96195 51022

Email: info@kediaadvisory.com